

TriMet Attitude & Awareness Survey

November 2016





Methodology

- Telephone survey of 800 residents in TriMet service district
 - Clackamas County N=183
 - Multnomah County N=369
 - Washington County N=248
- Conducted November 9 to 17, 2016; took approximately 20 minutes to complete
- Quotas by age, gender, and county to ensure representative sample
- Margin of error ±3.5% at 95% confidence interval



Approval of TriMet remains high: 80% approve of the job TriMet is doing, up 8 points from 2015

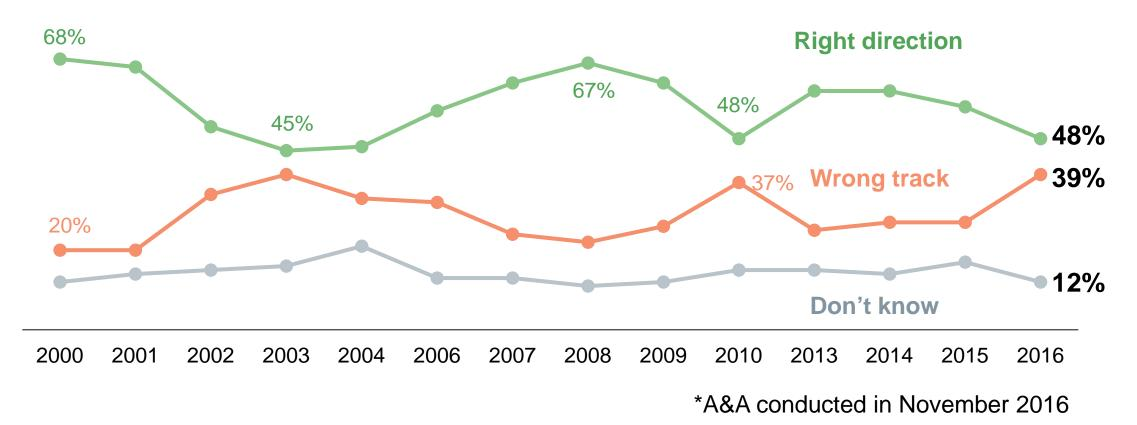
Bus and MAX are seen as reliable: On a scale of 1 to 7, where 4 would be the midpoint, MAX is given a reliability rating of 5.8; the bus system given a rating of 5.5

Convenience is a core aspect of service

- 24% of people riding TriMet more than a year ago do so because of convenience
- 46% of people riding less are using other modes instead and one of the reasons is that public transit is less convenient

Public mood

Fewer than half think the Portland Metro area is headed in the right direction



Road expansion and congestion top residents' transportation concerns

Thinking about transportation in the Portland area, what is the one major problem you would like to see improved?

27% Expand roads/more capacity

22% Traffic, congestion, overcrowding

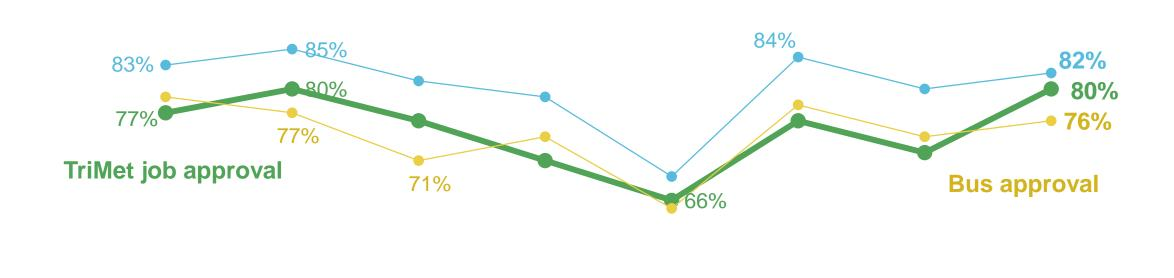
- **13% Public transportation**
- 12% Road repair, maintenance, potholes
- 8% Safety
- 5% More bike lanes
- 3% Sidewalks



Approvals & Satisfaction

TriMet approval remains strong: overall job approval is at highest level since 2008

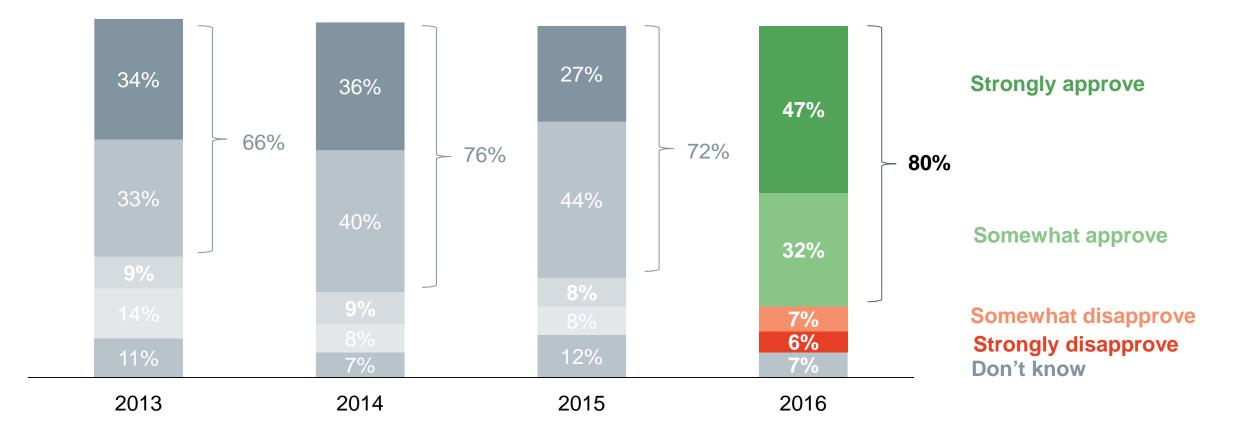
MAX approval



2007 2008 2009 2010 2013 2014 2015 2016

DHM RESEARCH | TRIMET A&A SURVEY | NOVEMBER 2016

8 in 10 approve of the job TriMet is doing; more than 4 in 10 strongly approve



People identify more frequent service, or expansion of service, as areas to improve

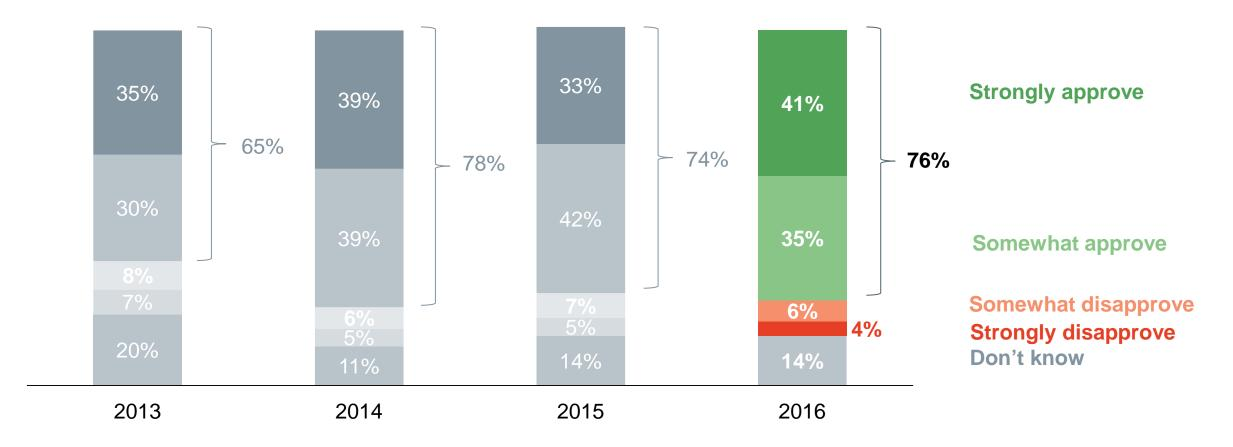
What is the one thing TriMet could do to increase your approval rating? (Top mentions)

20% Improve service on routes 19% Expand routes

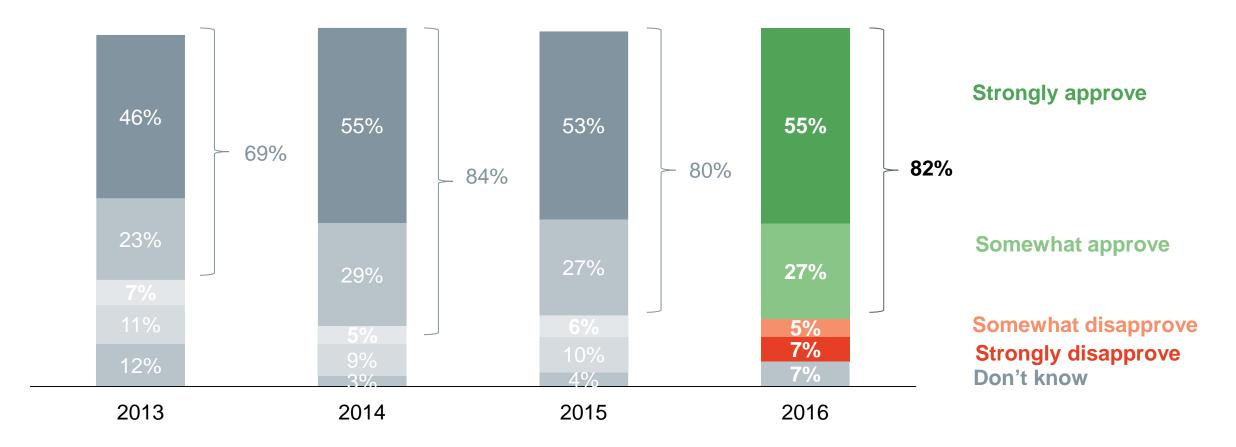
15% Nothing—like TriMet

- 9% Reduce fares
- 7% Safety
- 4% Barriers to transit
- 3% Budget, financial, make profitable

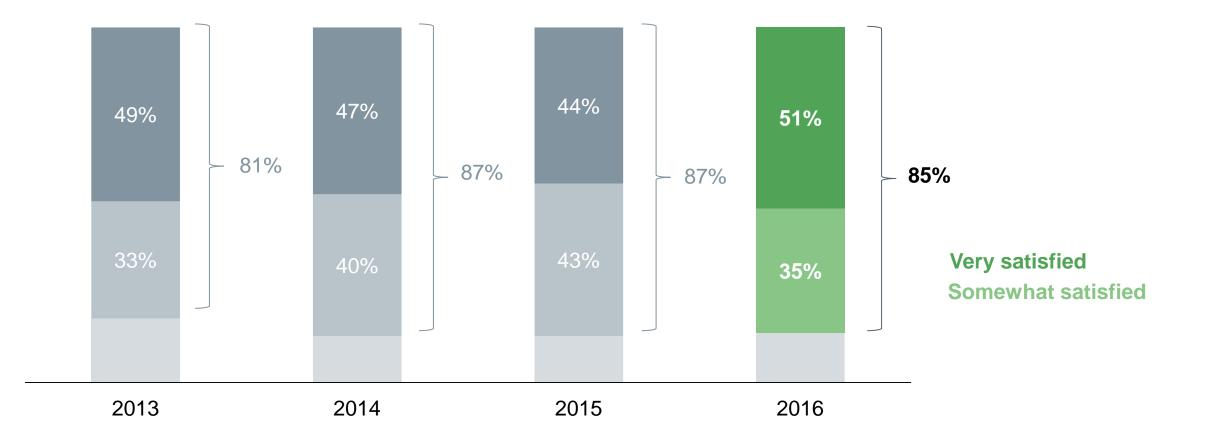
More than 7 in 10 approve of the TriMet bus system



More than 8 in 10 approve of the MAX light rail system



More than 8 in 10 riders are satisfied with their experience on TriMet

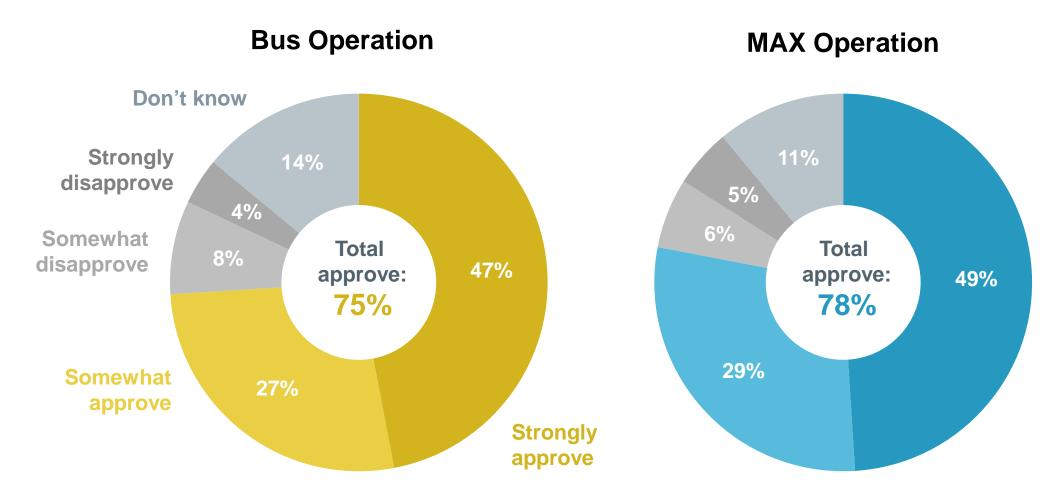


DHM RESEARCH | TRIMET A&A SURVEY | NOVEMBER 2016





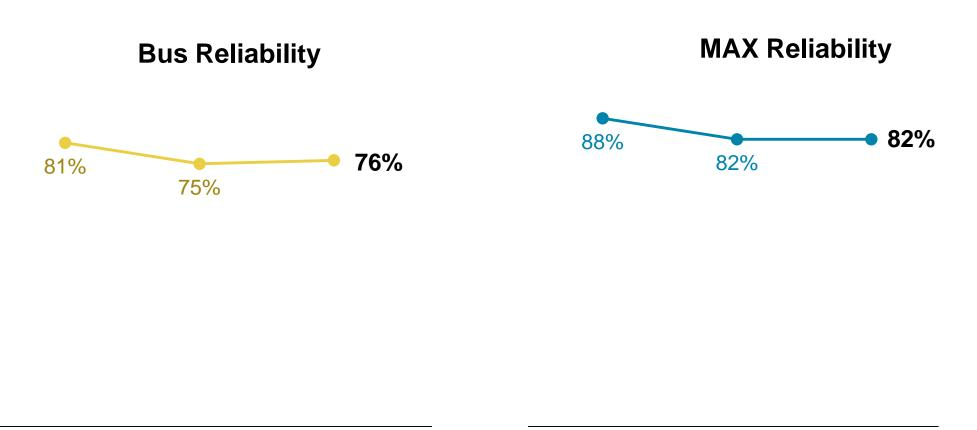
More than 4 in 10 <u>strongly</u> approve of TriMet's safe operation of vehicles





Reliability

Bus and MAX are seen as reliable



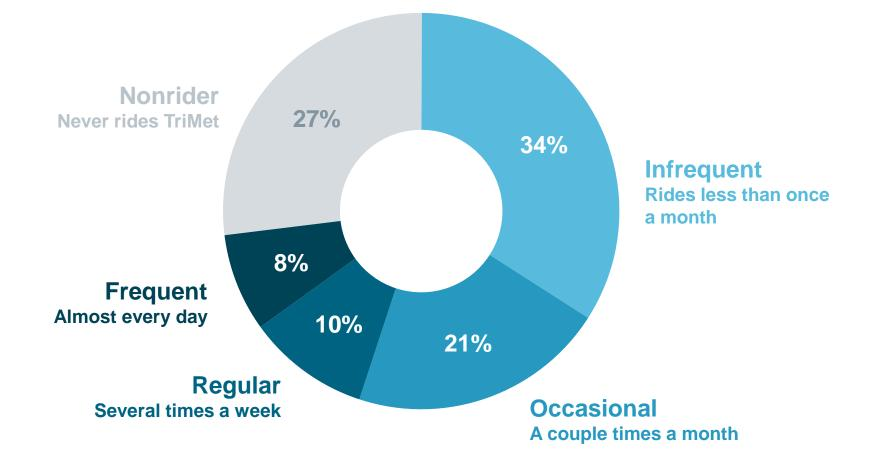
2014	2015	2016
2017	2010	2010





Ridership

18% ride TriMet several times a week or more



Frequent/regular riders are more often transit dependent





Transportation choices

6 in 10 ride TriMet the same amount as a year ago

Less 22% More The same 12% 63%

Ridership Today Compared to Last Year

DHM RESEARCH | TRIMET A&A SURVEY | NOVEMBER 2016

People ride more for convenience or because of life changes

Why are you riding more? (Top mentions)

36% Lifestyle changes 26% Convenience and comfort

- 16% Like TriMet
- 12% Dislike driving
- 12% Cost
- 5% Transit dependent
- 4% Health
- 4% Service routes, positive

Using TriMet more for:

- Work (52%)
- Recreation (34%)
- School (24%)
- Personal business (19%)

People riding less find a car more convenient or have had lifestyle changes.

Why are you riding less? (Top Mentions)

46% Use other modes instead, transit less convenient

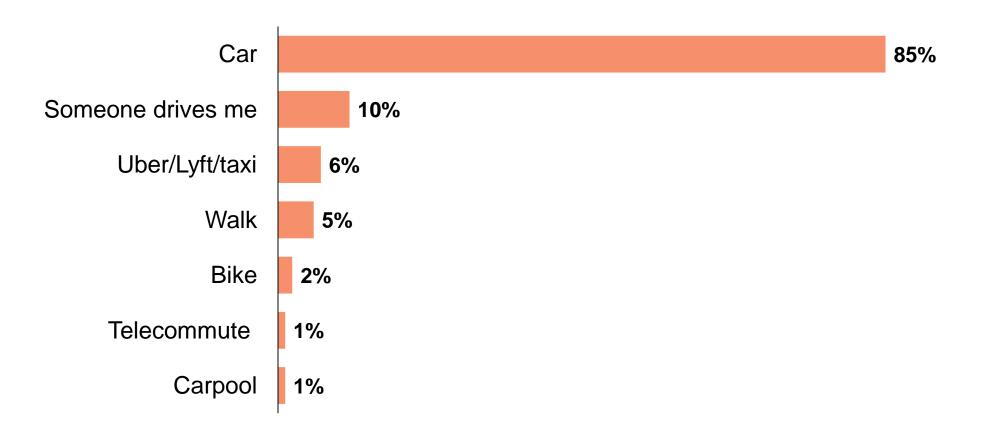
- 27% Lifestyle changes
 - **13% Service routes issues**
 - **12% Barriers to use**
 - 11% Safety
 - 2% Cost

Types of trips decreased:

- Work (39%)
- Recreation (28%)
- Shopping (17%)
- Personal business (17%)

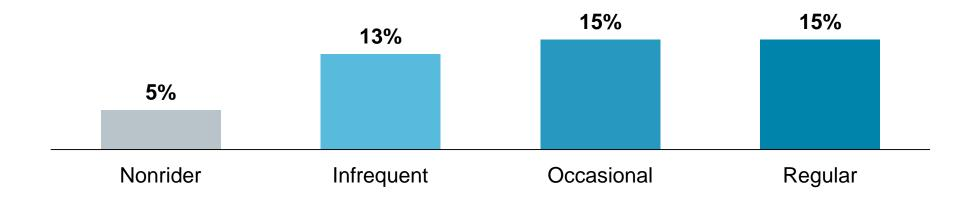
Car trips replace public transit trips for those riding less

Types of Transportation Replacing TriMet



Frequent riders who changed habits were equally likely to become Regular, Occasional, or Infrequent riders

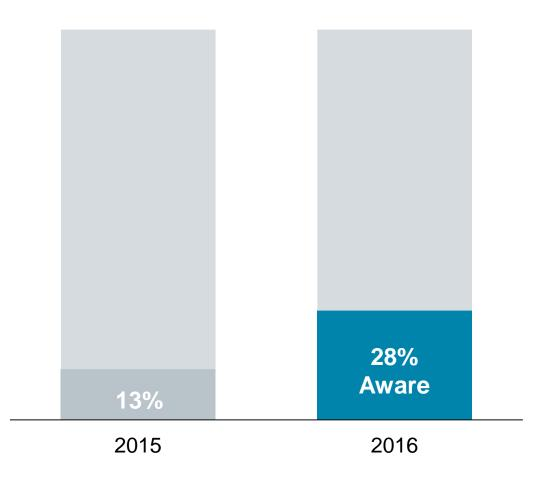
Where 2015 Frequent Riders Moved To:





Project awareness

Hop Fastpass awareness has doubled from last year





Q & A

Su Embree (Midghall)

sembree@dhmresearch.com

Michelle Neiss mneiss@dhmresearch.com

(503) 220-0575

www.dhmresearch.com

OHMresearch

facebook.com/dhmresearch

